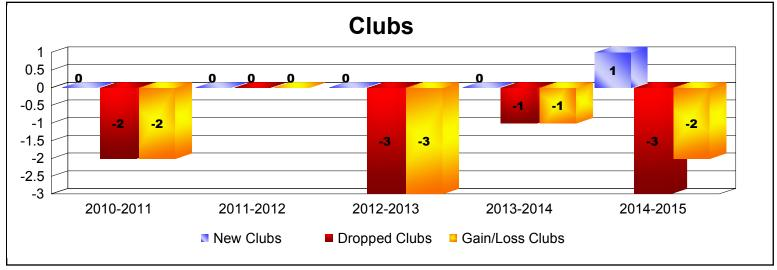
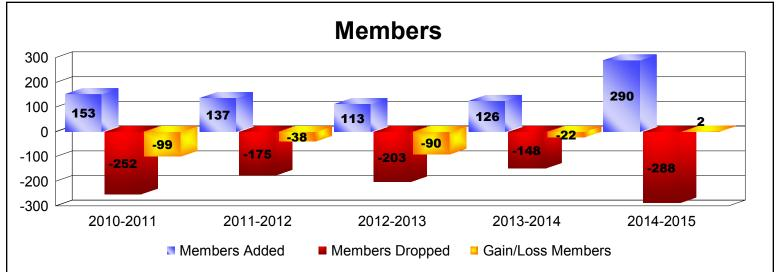
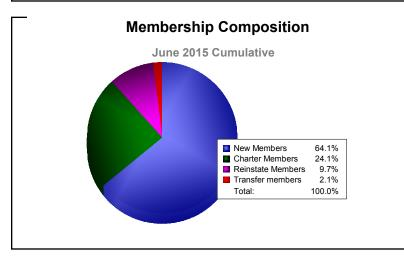
District 43 K

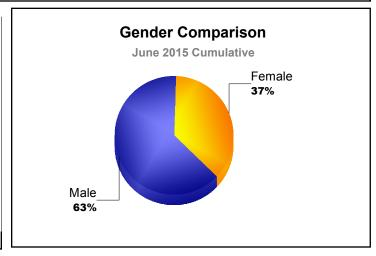
As of June 2015 Cumulative

Year	New Clubs	Dropped Clubs	Gain/ Loss Clubs	New Members	Charter Members	Reinstate Members	Transfer Members	Total Member Added	Total Members Dropped	Gain/ Loss Members
2010-2011	0	-2	-2	125	0	23	5	153	-252	-99
2011-2012	0	0	0	128	0	9	0	137	-175	-38
2012-2013	0	-3	-3	104	1	3	5	113	-203	-90
2013-2014	0	-1	-1	103	0	18	5	126	-148	-22
2014-2015	1	-3	-2	186	70	28	6	290	-288	2
Average	0	-2	-2	129	14	16	4	164	-213	-49









MBR0065 Page 1 of 1 7/23/2015 9:12:24AM